LEGACY QUILT

Block #14 Kansas Dugout 15" x 15" finished

Cut 4 from background

В Cut 16 from variety of fabrics

Grain

Printing Test! This is a one inch square.

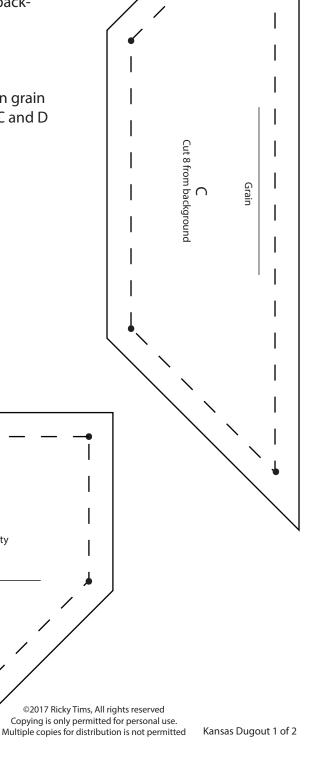
Print full size - 100% No page scaling

This block is primarily made with Y-seams. Instead of sewing from fabric edge to fabric edge as in many patchwork blocks, you will only sew from dot to dot on the patches and backstitch to secure.

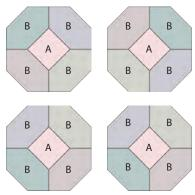
This is a great hand piecing project.

Although the A pieces are all on-point, cutting them on grain as shown will help to stabilize the bias of B. The outer C and D pieces will also stabilize the block.


Cut 13 from same fabric, your choice Grain




Assembly




Create four units as shown using the A and B pieces.



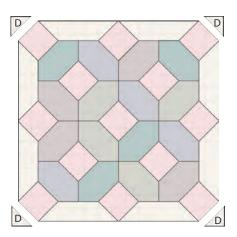
Join as shown setting in the center A piece. Then join top unit to the bottom unit.



Set in the A pieces to the sides and corners.



Set in the C pieces on all sides.



Add the D corner triangles to complete the block.

Other assembly options are available. Do what is most suitable for you.